Office of the Police and Crime Commissioner for Wiltshire and Swindon

Quarter Two 2017-18 (1 July to 30 September 2017)

For Police and Crime Panel meeting 7 December 2017



Table of Contents

Introduction by Commissioner Angus Macpherson	3
New performance dashboard Key	5
New performance dashboard	6
1. Prevent crime and anti-social behaviour	7
2. Protect the most vulnerable people in society	. 27
3. Put victims and witnesses at the heart of everything we do	. 33
4. Secure high quality, efficient and trusted services	.41



Introduction by Commissioner Angus Macpherson

This document provides the performance information for quarter one against my Police and Crime Plan 2017-21.

This is the summary performance report for quarter two 2017-18.

Raising awareness of significant topics

Regardless of which group of Plan objectives are being focused on, every performance report should address any performance issues which, for that period:

- a) Have shown a significant change;
- b) Are of particular concern to me;
- c) Are an area of excellent work or progress; or
- d) Are prominent in the local or national media.

Sticking to these criteria should create a 'no surprises' agreement between my Office and the Panel when it comes to performance monitoring.

I would like to draw the panel's attention to the following areas which I consider require the panel to consider:

PEEL Efficiency

The inspection was carried out earlier this year by Her Majesty's Inspectorate of Constabulary and Fire & Rescue Services.

For the third year in a row, Wiltshire Police has been assessed as good in the efficiency with which it keeps people safe and reduces crime.

I am pleased that the inspectors have recognised that the Force has a good understanding of the demand for its services; that it uses its resources well to manage that demand and that its plans for meeting future demand are also judged to be good.



HM inspectors have also noted that 'a culture of continuous improvement is in place throughout the Force, resulting in better services for the public'.

Quite rightly the report notes that 'there are sometimes delays in answering nonemergency calls to the Force control room' and that this is an area for improvement, which we have discussed with the panel. I have agreed with Chief Constable Mike Veale that £250,000 should be invested to increase the number of staff in the crime and communications centre to address the issue of people calling 101 hanging up whilst held in a queue. You will see from the performance report above that this is beginning to have a positive effect on 101 answer times and reducing abandonment of calls.

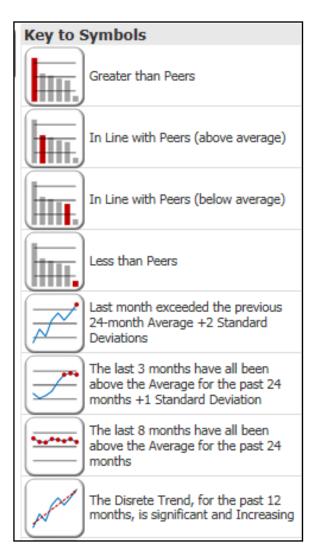
More needs to be done and we are at the early stage of implementing the improvement plan for the Force control room.

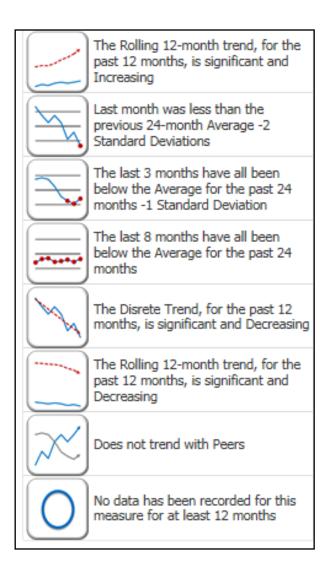
I cannot praise the Force highly enough that this consistently good performance with a backdrop of changing threat, harm and risk, whilst also being the 4th lowest funded force in England and Wales.

Angus Macpherson Police and Crime Commissioner for Wiltshire and Swindon December 2017



New performance dashboard Key







New performance dashboard

Priority 1:			e and keep people safe	Priority 2:	Protect	the most vu soci	Inerable people in ety	Priority 3:		ofev	es and communities at the heart rerything we do	Priority 4:	Secure a c		e service that is trusted and fficient
Measure	Data	Infographic	Context	Measure	Data	Infographic	Context	Measure	Data	Infographic	Context	Measure	Data	Infographic	Context
Crime volume	11,451	H.	Increasing trend but in line with peers	S136 Arrests	60		Long term decreasing trend	Satisfaction of victims with the whole experience	76.3%	[]	Long term decreasing trend influenced by attendance	Average time to answer CrIB call	3mins 3 sec		Long term increasing trend, however discrete monthly decreases during quarter two
Crime recording compliance	N/A	\times	No overall compliance provided as an internal audit on DA was the priority	Number of Missing Individuals	494		Stable	Satisfaction with being kept informed				Average time to answer 999 call	5 sec	~~~~	Stable and efficient
Cyber flagged + Key word	489	~~~	Increase on quarter one, however long term trend is stable	Volume of CSE crimes	41		Long term, slow increasing trend	Satisfaction with ease of contact				Abandonment rate	11%		Long term increasing trend, however discrete monthly decreases during quarter two
Hate crime volume	148	~~~	Trend is stabilising	Volume of DA Crime (ACPO defined)	1422	~~~~	Stable	Satisfaction with treatment				Immediate response time (Interval)	10mins 38 sec	M	Improving trend in time it takes
Outcome rate	18.5%	H.	In line with MSG but lower than national average. Recent increase compared to quarter one	Volume of Sexual Offences (Recent / Non Recent)	415	HII.	Recent monthly decreases but in line with peers	Conviction rates	90%		Stable and high	Priority response time (Interval)	52mins 33 sec	and a second	Improving trend in time it takes
ASB volume	4,796		Long term reducing trend with short term increases					% of cracked or ineffective trials due to prosecution	17%		Stable with a discrete increase from quarter one to quarter two	Quality of first files	39.5%		Stable
Overall confidence with the police in this area	N/A	~~~	Survey runs bi-annually and results will be published in quarter fours report					Number of times Officers used live links	41	and the second s	Discrete monthly decreases	Quality of full files	2.6%	~~~	Stable
KSI- Collisions	69		Increase on quarter one, however long term trend is decreasing					Number of times virtual court used	88	North	Discrete increasing trend	Complaint cases recorded	322	~	Long term increasing trend, however discrete monthly increases during quarter two
Special Constables hours deployed	20,831		Significant Increasing trend					Restorative Justice level 1	114	Was	Discrete increasing trend	% Complaints recorded within 10 working days	99%	~~~~	Stable and high
Number of Volunteers in post	87	where	Increase in quarter two of NPPV level 2 volunteers					Subject to change				Complaints average number of days to record	3 days or less		Stable and low
												Percentage of appeals upheld	41%		Long term stable picture with recent decrease
												Morale of staff - Staff Survey	N/A	\times	
												Number of actual days lost per person	13		Long term reducing trend



1. Prevent crime and anti-social behaviour

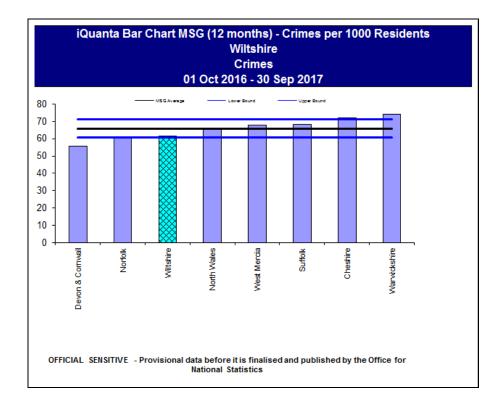
Crime volume	Q1. 10,859 Rolling 12 months 42,523	Q2. 11,451 Rolling 12 months 43,358				-			
that o seen 2016	 Information published in iQuanta and ForceSight (a Microsoft Excel analytical product that compares forces on a regional and national scale) shows that all 43 forces have seen an increase in crime recording when comparing the 12 months to September 2016 with the 12 months to September 2017. The details are highlighted in the table below. 								
Areas			Earlier Perio	Earlier PeriodLater PeriodOct-15 to Sep-16Oct-16 to Sep-17		Change			
Areas			Oct-15 to Sep			ric Percentage			
Englan	d & Wales		4,001,371	4,616,	537 + 615,1	.66 + 15.4%			
South	West Region		320,142	356,4	82 + 36,3	40 + 11.4%			
		Avon & Somers	et 127,142	135,2	33 + 8,09)1 + 6.4 %			
		Devon & Cornw	all 79,622	96,3	99 + 16,7	77 + 21.1%			
		Dors	et 43,738	47,6	08 + 3,87	'0 + 8.8 %			
		Gloucestersh	re 29,926	33,8	34 + 3,95	i8 + 13.2%			
		Wiltsh	re 39,714	43,3	58 + 3,64	4 + 9.2 %			
Most S	Similar Group		417,868	491,8	17 + 73,9	49 + 17.7%			
		Wiltsh	re 39,714	43,3	58 + 3,64	4 + 9.2%			
		Devon & Cornw	all 79,622	96,3	99 + 16,7	77 + 21.1%			
		Warwicksh	re 33,433	41,1	96 + 7,76	i3 + 23.2%			
	Suffolk North Wales			50,7	56 + 6,85	i9 + 15.6%			
				45,5	21 + 5,50)0 + 13.7 %			
		West Mer	ia 75,663	85,4	33 + 9,77	'0 + 12.9 %			
		Norf		53,7	58 + 5,50)1 + 11.4%			
		Chesh	re 57,241	75,3	76 + 18,1	35 + 31.7%			
Numbe	r of forces in England	& Wales with an increa	e in this category			43			
	Volume and percentage change of crime reported in the 12 months to September								

Volume and percentage change of crime reported in the 12 months to September 2016 and 2017.

- 2. As shown in the table above, Wiltshire has seen a 9.2 per cent increase in the volume of crime reported in the 12 months to September 2017. This percentage change is less than the regional and national positions which are 11.4 per cent and 15. 4 per cent respectively.
- 3. The recorded crime rate per 1,000 population for Wiltshire in the year to September



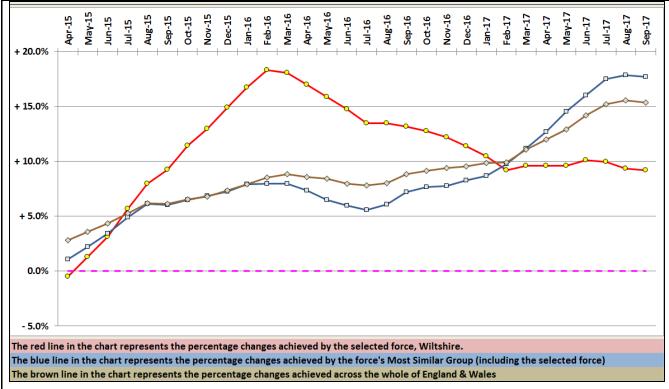
2017 is 61.38 crimes. This is lower than most similar group (MSG) peers average of 65.56 crimes per 1000 population, but statistically in line, as shown in the chart below:



All crime up to September 2017 – most similar group (MSG) position

4. Wiltshire continues to see an increase in crime reported year on year. However, the rate of increase is slower than that of the MSG and the whole of England and Wales (highlighted in the graph below from February 2017). From this point, Wiltshire's rate of increase and direction of travel is visibly plateauing compared with an increasing trend for the MSG and the whole of England and Wales.

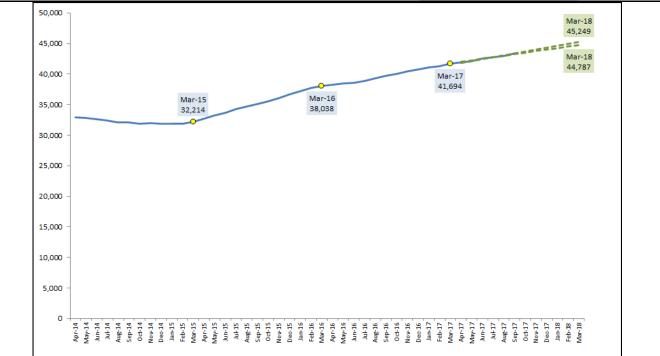




All crime up to September 2017 – percentage change compared to previous year trend

- 5. Information published in iQuanta and ForceSight shows that there were 11,451 crimes recorded during quarter two and 43,358 crimes were recorded in Wiltshire in the 12 months to September 2017.
- 6. This represents an increase of 3,644 crimes (nine per cent) recorded when comparing the most recent to the previous 12 months to September. Nationally there was a 15.4 per cent increase for the same period.
- 7. By quickly adopting crime recording recommendations following an inspection by Her Majesty's Inspectorate of Constabulary (as it was then called) in 2014-15, Wiltshire has continued to record crime to an accurate and expected level as set by the HMICFRS. This improvement has happened at a quicker rate than other forces nationally and is now stabilising whilst other forces are seeing an increase as highlighted in the chart above.

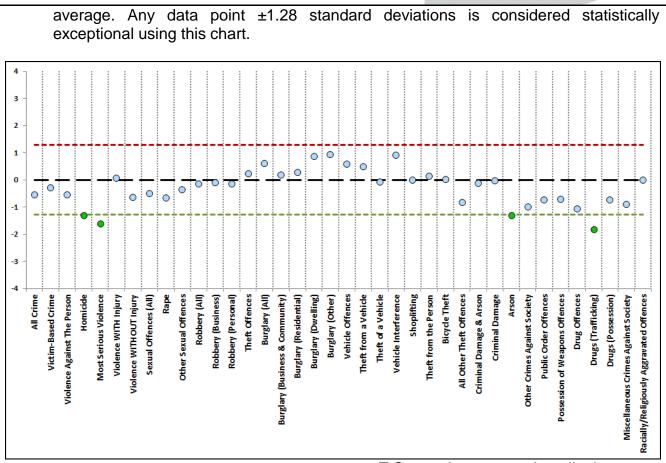




All crime up to September 2017 – forecast up to the end of 2017-18

- 8. It is forecast that, by the end of the 2017-18 financial year, between 44,787 and 45,249 crimes will be recorded in Wiltshire, as displayed in the chart above. This forecast will become narrower and more reliable with every month of 2017-18 that passes.
- 9. The chart below shows Wiltshire's crime group rate of change in comparison with the national rate of change. The zero scale through the middle of the chart represents the national rate of change as a baseline. Any data point below or above the line suggests Wiltshire's rate of change is lower or higher than the national average and anything within the two boundaries suggests no statistical exception (based on 1.28 standard deviations).
- 10. The data points are z-scores which represent how far Wiltshire's rate of change within each group is from the average.
- 11. For example, Wiltshire has increased by nine per cent and nationally there has been a 15.4 per cent increase. To help us understand whether this difference is normal or an exception, a z-score is applied.
- 12. The z-score for all crime is -0.58 which represents 0.58 standard deviations below





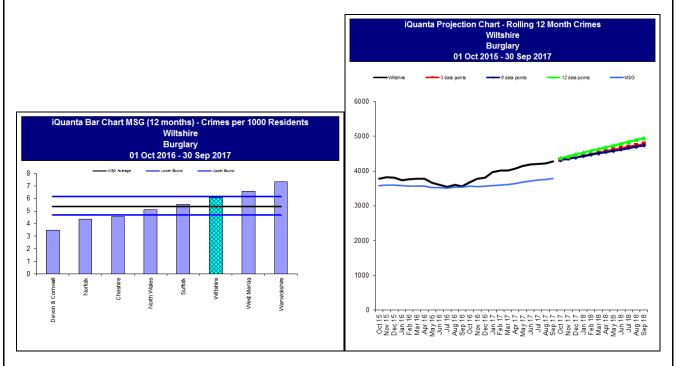
Z-Score chart comparing all crime types

- 13. Based upon the evidence presented in the above z-score chart. Wiltshire is an outlier for four crime types which shows the Force as having statistically significant low volumes of arson, drug trafficking, homicide and most serious violence. All other crime types are within statistical bounds.
- 14. Although there are no crime types that are considered exceptionally high in the chart above, the Force continually monitor and assess the trends. In doing so, the Force have chosen to discuss residential burglary and vehicle crimes in greater detail because of their increases in crime by crime type.
- 15. The Force continue to prioritise the increasing crime trend for dwelling burglary and the ability to provide the victim with a positive outcome. In doing so, an improvement plan was commissioned during quarter one and burglary was made a new force priority alongside the control strategy. The head of crime for Wiltshire, Superintendent Sarah Robbins has further developed a detailed improvement plan set against the structure of prevention, preparing the work force, pursuing those responsible and



protecting the community.

- 16. The plan continues to address standards of investigation and process improvements surrounding forensic hits. The progress in relation to these is discussed tactically on a fortnightly basis with key personnel. Summaries of these meetings are then reported in to the Senior Command Team and the Strategic Delivery and Transformation (SD&T) board, chaired by the Chief Constable where progress and performance is monitored and scrutinised on a monthly basis.
- 17. Since April 2017 the way burglary is recorded has changed nationally and new categories are not directly comparable to the previous ones. This change has affected the ability of forces across the country to accurately submit the number of offences recorded and compare them using a year to end of quarter comparison. This is further explained in points 45-48 of the report.
- 18. In the year to September 2017 there were 4,285 burglaries in Wiltshire which represents an increase of 20 per cent or 720 additional crimes compared to the same period last year.

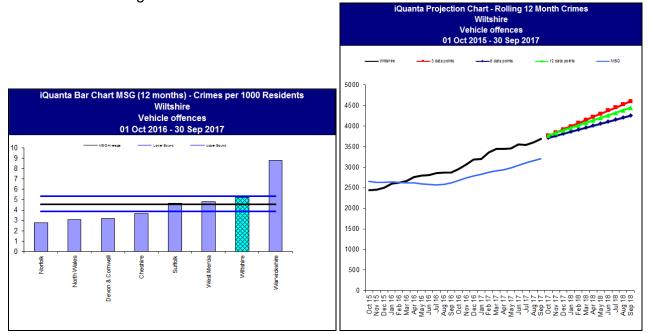


Burglary up to September 2017 - most similar group (MSG) position and trend

19. Nationally, there has been a 7.7 per cent increase in burglary, with 30 other forces recording increased volumes compared to the previous year.



- 20. Wiltshire's rate of increase up to September 2017 is the fifth highest nationally. This is primarily driven by two factors. The first being the ongoing series of linked burglaries affecting areas across Wiltshire and Swindon and secondly, because Wiltshire has come from a position of exceptionally low volume.
- 21. The volume of vehicle offences recorded in the year to September 2017 was 29 per cent higher than the previous year. This equates to a total of 3,693 offences, 828 more than the previous 12 months.
- 22. Vehicle offences are increasing nationally (17.7 per cent) and regionally (16.4 per cent) with 40 forces recording increases.
- 23. Wiltshire's rate of increase for the volume per 1,000 population is the seventh highest nationally. This rate of change is not significantly worse than peers. However, very close to being so.



Vehicle offences up to September 2017 – most similar group (MSG) position and trend

24. The Force has reviewed the trend through monthly tasking and performance meetings and, in response, is prioritising crime prevention techniques given that three quarters of offences happened where the vehicle was insecure or with valuables on display.



			for Wiltshire and Swindon
			e Force is also targeting as a priority specific nd other forms of criminality.
Crime recording compliance rate	Q1. 90.9 percent	Q2. N/A	
committed to e	ensuring the	at crimes re	e Police and Crime Commissioner (OPCC) are eported to the Force are correctly assessed and et by the Home Office.
the public are communities;	e informed PCCs, forc	of the so es and the	s receive the service they expect and deserve; cale, scope and risk of crime in their local eir partners can fully understand the extent of ment policy can be developed to reduce crime.
recorded crime	e levels, an	d this is se	imes properly does result in an increase in the en across the country and has been previously rime levels due to improved crime compliance is
sole purpose o	of reviewing ording to er	all crimes	nt Validation Unit (C&IVU) was created with the and specific incident categories which may risk liance with national standards, swift correction of ack to staff.
that category a is not available unit conducted	as a priority for publish d an audit and Fire &	Conseque ing as that that repli Rescue Se	to focus on auditing domestic incidents and kept ently, an overall crime recording compliance rate audit has not been conducted. In July 2017, the icated the inspection by HM Inspectorate of ervices (HMICFRS). The purpose was to check ded as crimes.
findings demor	nstrated that	t the Force	e of 217 domestic incidents was reviewed. The was 96 per cent compliant when identifying if an lent recording system known as STORM.
29. The Force was	s 78 per ce	nt complian	t when identifying if a domestic incident needed

29. The Force was 78 per cent compliant when identifying if a domestic incident needed to be recorded as such within the record management system known as NICHE. This finding highlighted that 52 crimes were misidentified as incidents.



- 30. This re-audit confirms that, when resources are removed from the C&IVU to focus on other priorities to audit, the Force's incident compliance rate does not improve.
- 31. An internal review focusing on the sustainability of the C&IVU has taken place. The findings of this review are being presented to members of the Senior Command Team at an internal Crime and Justice Board. The review aims to outline what is required to help sustain a high compliance rate in Force.

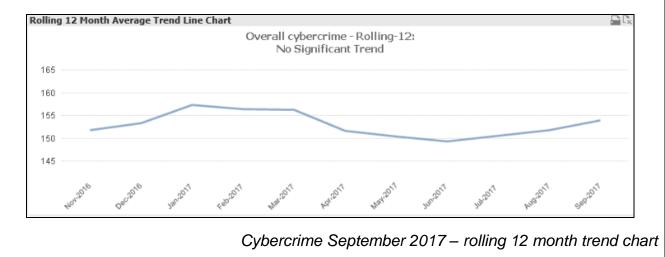


26. As technology advances, so does the threat of cybercrime. Offenders continue to find smarter ways to commit this type of crime.

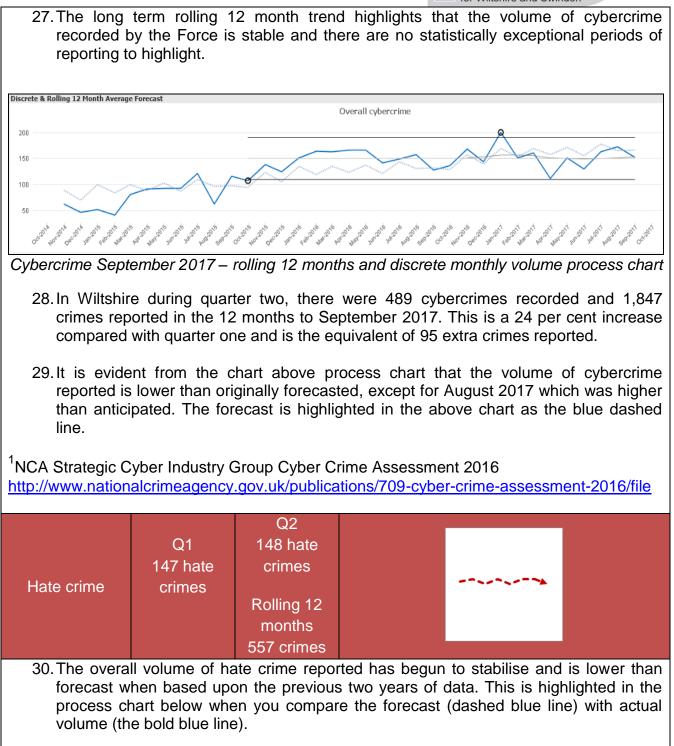
According to the National Crime Agency (NCA) cybercrime is found in two forms:

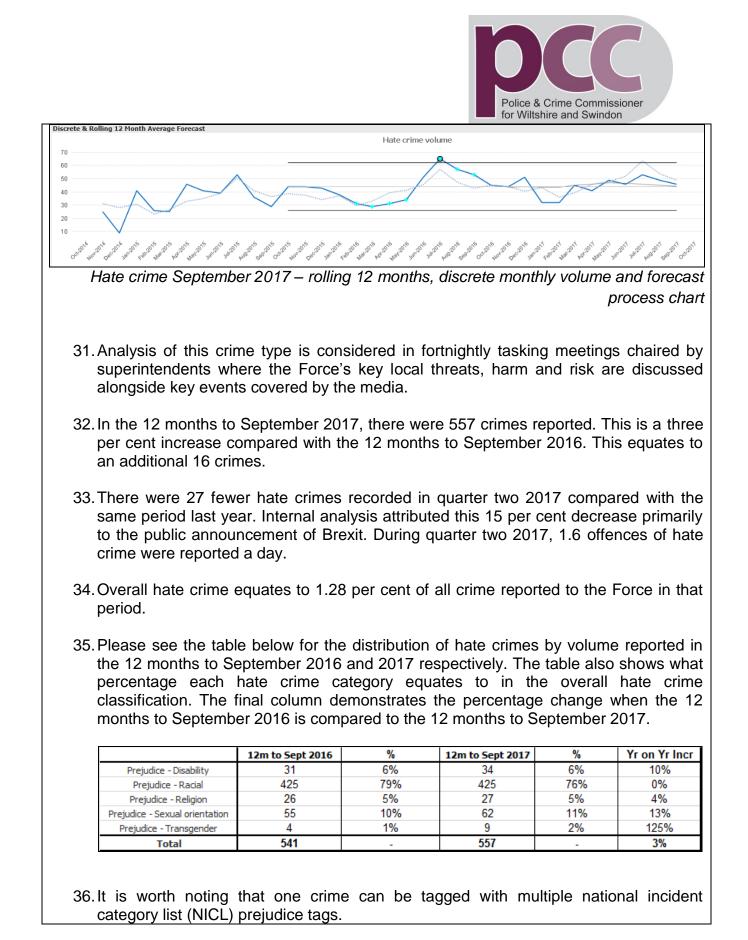
"Cyber-dependent crimes can only be committed using computers, computer networks or other forms of information communication technology (ICT). They include the creation and spread of malware for financial gain, hacking to steal sensitive personal or industry data and denial of service attacks to cause reputational damage.

"Cyber-enabled crimes, such as fraud, the purchasing of illegal drugs and child sexual exploitation, can be conducted on or offline, but online may take place at unprecedented scale and speed."¹











37. In October 2017, the Wiltshire and Swindon Multi Agency Hate Crime group held its first annual conference at Trowbridge Rugby Club.

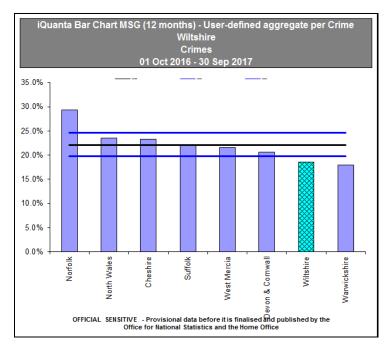
38. The purpose of the conference was to:

- Launch the Wiltshire and Swindon Hate Crime Strategy
- Increase understanding of the volume of hate crime reported on a local and national scale
- Raise awareness of what happens when a hate crime is reported to Wiltshire Police and explain the role of the Hate Crime Advisor in that process
- Increase understanding of what happens when a case goes to court and the potential to uplift sentences for hate crime offences
- Produce an action plan to support increased reporting of hate crime and support for victims in the community.
- 39. The conference was attended by more than 70 people including councillors, local authority staff, the Crown Prosecution Service, probation, housing associations, voluntary sector organisations and community representatives.
- 40. Speakers included Dr Nathan Hall from Portsmouth University who specialises in hate crime research.
- 41. The conference watched two videos showing local examples of victims of hate crime. The first was of a young mixed-race couple who received abusive text messages and the second was of a man who experienced verbal abuse from a neighbour over a period of time relating to his sexuality. The victims described the impact of these crimes. Both cases resulted in formal outcomes through the court.
- 42. Supt Sue Austin, a member of the hate crime group and I were interviewed on local radio and posts were shared on social media. The event was held during the national hate crime awareness week.





43. In the year to September 2017 the outcome rate for Wiltshire was 18.5 per cent. This is statistically in line with peers but 3.6 per cent lower than the average in the most similar group (MSG) which was 22.1 per cent. Both the Force and MSG average saw an increase of three to four per cent when compared with quarter one. This is represented in the chart below.



Outcome rates up to Septmber 2017 – most similar group (MSG) position

- 44. The Force is aware that the outcome rates for dwelling burglary and rape are low and is actively seeking to improve the outcome rate and the service provided to the victims of these crimes. A progress update in relation to sexual offences, which include rape, is provided in item 2.07 of the Service Delivery Plan and can be found on pages 56-57.
- 45. In April 2017 dwelling burglary was renamed residential burglary. Residential burglary now includes all sheds and outbuildings that fall within the immediate curtilage of the



property. Previously they would have been classified as non-dwelling burglaries.

- 46. Because of this change, forces have experienced difficulties in making direct comparisons with other forces nationally in figures that are year to date. To resolve this issue and ensure forces are publishing accurate information, residential burglary comparisons will be made using the period of April 2017 to date.
- 47. Historically the Force has been reported as an outlier for dwelling burglary outcomes when compared to other forces regionally and nationally. However, since the crime reclassification to residential burglaries, recent figures published in ForceSight from April to September 2017 depict the average outcome rates for residential burglary as 4.1 per cent nationally, four per cent regionally and 4.4 per cent in the MSF group.
- 48. These figures are significantly lower than previous comparisons and internal analysis now shows the Force is in line and above average with 4.6 per cent of residential burglaries being detected in the year to September 2017.

Outcome Rate of Detected Dwelling Burglaries								
	Apr	May	Jun	Jul	Aug	Sep		
FORCE	5.40%	5.60%	5.70%	5.00%	4.70%	4.60%		

Force level residential burglary outcome rates up to September 2017.

- 49. Please note that under the new outcome methodology for recording outcomes as set by the Home Office, published outcome figures may change retrospectively because of the time it takes to investigate a crime.
- 50. An evaluation report for residential burglary was produced to address the service provided to victims of residential burglary and, ultimately, to provide a greater level of positive outcomes.
- 51. The report was presented to the Force SCT in September and produced 14 recommendations.


52. The key recommendations that have been accepted and implemented to date are:

- Formation of two community tasking teams (CTT) who are proactive in nature and focus on managing the greatest local community policing priorities of which residential burglary is one.
- Circulation of burglary information packs to all officers and staff who deal with



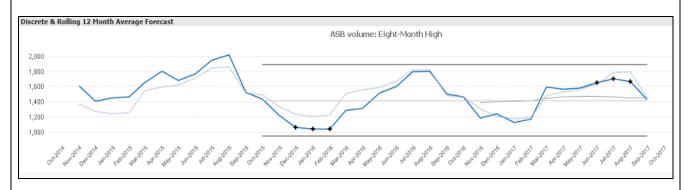
this crime type. The packs clearly highlight and explain good practice and techniques.

- The use of social media and local media outlets to help plan future crime prevention campaigns and disseminate outstanding suspects for this crime type.
- 53. As stated in the quarter one report, rape outcomes have seen a decreasing trend both nationally and in Wiltshire. This is mainly influenced by a large increase in crimes reported as we see people becoming more willing to report sexual acts following high profile sexual abuse scandals.
- 54. This increase in the volume of cases directly has an impact on the staff workloads and time in which it takes to investigate the crime.
- 55. Rape cases typically take longer than other crimes to get through the criminal justice process.
- 56. The rolling 12 months to September 2017 shows Wiltshires outcome rate as 5.17 per cent against an MSG average of 7.95 per cent. We know that a large proportion of the cases fall during investiation. These are mainly through a lack of evidence following victim support.
- 57. The Force is currently reviewing its investigative models to ensure all can be done to provide positive outcomes to victims in this highly impactive area. The review will also look to ensure that a consistent service is provided across the county. For more information, please refer to 2.04 of the Service Delivery Plan on page 54.
- 58. The findings of this review are managed through a governance board on which my office is represented.





60. This increase in incidents was driven by the greater reporting of ASB from February to May 2017 which was higher than seasonally anticipated (the gap between the dashed and bold blue lines) when compared with the previous two years of data.

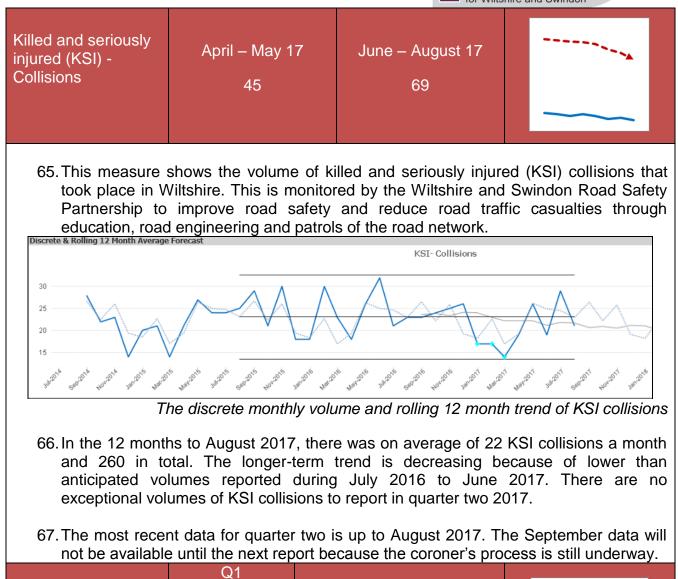


ASB up to September 2017 – rolling 12 months and discrete monthly volume process chart

- 61. Despite there being a small increase in ASB when comparing the 12 months to September 2016 with 2017, the overall long-term figure is steadily reducing and following a seasonal pattern where the volume reported remains low in the winter months and higher in the summer months.
- 62. This links to the correlating trend with the recording of public order offences as outlined in the overall crime section of the previous Q4 report.

Overall confidence with the police in this area	<u>Quarter one data</u> - 80.4 per cent (±2.1 per cent; Wave 16 Spring/summer 2017) <u>Quarter two data - N/A</u>	\times
	ice in policing is the headline measure from my ssion twice a year.	public opinion survey
	e 17 is out for survey and analysis will be cond indings of Wave 17 will be published in quarter	-





Special Constables hours deployed	Q1 17,857 hours deployed 5952 monthly average	Q2 20,831 hours deployed 6944 monthly average		
--------------------------------------	---	---	--	--



- 68. The Force recognises the valuable role volunteers play in supporting local communities and creating strong communities in policing and other areas.
- 69. This measure shows that, since December 2016, the hours worked by special constables has continued to increase month by month (except for September 2017) as shown in the chart below.



The discrete monthly total hours that special constables were deployed

- 70. In quarter two the special constabulary was deployed for an average 6,944 hours per month and 17,857 hours in total for the quarter. When compared to quarter one, this is a 17 per cent increase, which equates to an additional 2,974 hours deployed.
- 71. As of September 2017, there were 252 special constables within the organisation at various stages of independence or training. This is fewer than in quarter one which was 263. However, there are more Specials actively deployed and independent, 215 and 63 respectively. A further 53 have passed the experience days (EDs) and are currently waiting to start training.
- 72. The next intake of an estimated 24 students will commence training on 1 November 2017.

Number of Volunteers in post	Q1 NPPV* level 1 – 5 NPPV level 2 – 69	Q2 NPPV level 1 – 5 NPPV level 2 – 82		A Van Cartan	
---------------------------------	--	---	--	--------------	--



	Total (exc N/A) – 136 *Non Police Personnel Vetting	Total (exc N/A) - 149					
73.My office ar the organisatio		committed to promot	ing volunteers across				
	their diverse range of s nent of its objectives.	skills and experience to s	support Wiltshire Police				
roles, help the	police to become mo	ce are varied. Most roles re accessible to the co nunities across the coun	mmunity and to better				
76. Volunteers in the organisation are vetted using the national vetting standards. There are three levels of clearance which are used in-Force. Volunteers who require access to Force buildings or IT will need to be cleared at level two which classifies them as non-police personnel vetting (NPPV) volunteers.							
77. They are sprea table below.	ad across many departr	ments of which a breakc	lown is provided in the				



		Lev	el of clea	arance
Volunteer Role				Grand Total
	N/A	NPPV1	NPPV2	Q2 2017
Bobby Van			4	4
Cadet Core Leader			7	7
Call Quality Appraiser			2	2
Chaplain			14	14
HAD Member	62			62
Office Support			4	4
On-Line Safety			6	6
Performance Management Coach			2	2
Police Information Point			5	5
Restorative Justice Facilitator			29	29
Rural Crime Support			1	1
Stop Search Scrutiny Panel		5		5
TBC			3	3
Volunteer Recruitment Liaison			1	1
Watch Scheme Processor			3	3
WorkFit			1	1
Grand Total	62	5	82	149

Total number of volunteers in post in the Force, by role and level of vetting clearance *HAD – Humane animal disposal

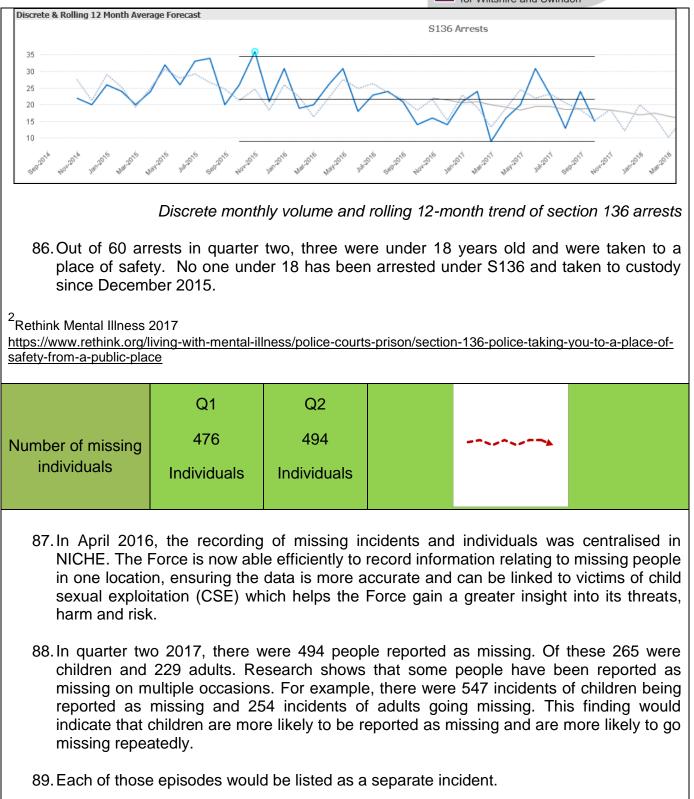
- 78. Since the start of 2016, 79 new volunteers have joined and remained in the organisation working as NPPV level one and two volunteers. This number continues to increase as evidenced when comparing quarter one with quarter two of 2017.
- 79. Please note that the figures provided do not include community speed watch roles. Currently there are more than 900 community speed watch members who are assigned within 100 teams.



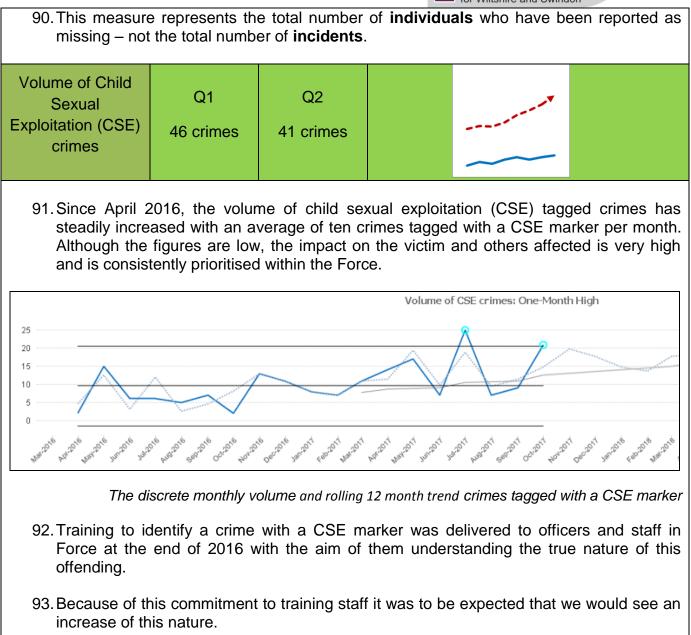
2. Protect the most vulnerable people in society

Section 136 arrests	Q1. 67 arrests in total	Q2. 60 arrests in total							
	two under 18 year olds arrested	three under 18 year olds arrested							
measures wh	80. It is acknowledged that the nature of vulnerability is wide ranging. There are many measures which are used to understand how effective the Force is at protecting the most vulnerable people in society.								
(PPD) month	ures are analysed ly performance me ce is represented.	•			•				
	chaired by an ass overnance arrange		•	,	•				
	83. Section 136 (S136) is part of the Mental Health Act. The police can use S136 to take a person to a place of safety if they think that person has a mental illness and needs care or control. ²								
being made of the being made	84. The volume of S136 arrests continues to see a long-term reduction, with 60 arrests being made during quarter two. Out of the 60 arrests, four people were taken to custody: one due to their violent nature and the other three because there were no spaces available at a place of safety.								
• •	er two, the total nu ests made in the F				ed to 2.9 per				



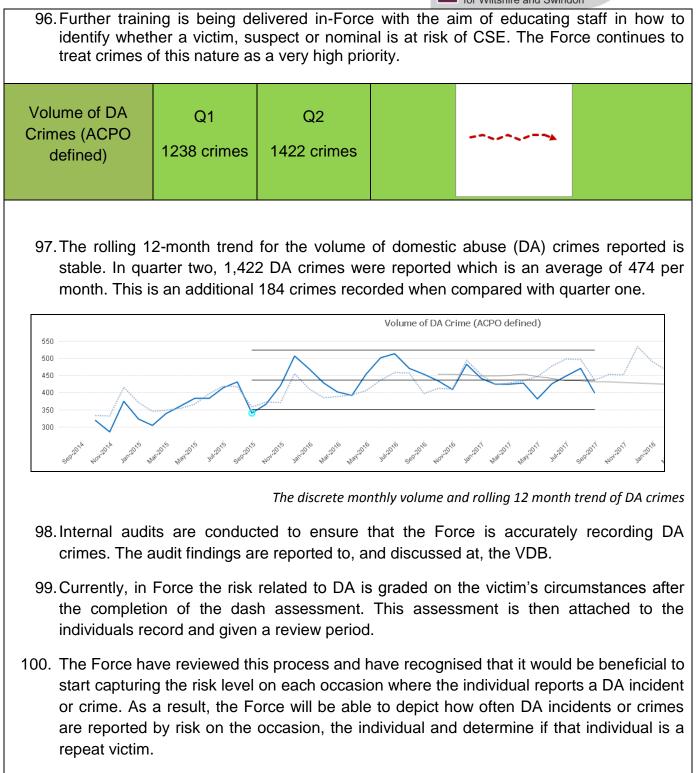






- 94. National research suggests that the gradual increase of CSE tagged crimes is because of staff getting better at recognising and identifying the threat, harm and risk of CSE and tagging the appropriate crimes as such.
- 95. In quarter two there were 41 crimes tagged with a CSE marker. This is five fewer compared to quarter one. In July 2017 an exceptional volume of crimes tagged as CSE was reported, linked to an operation in south Wiltshire.

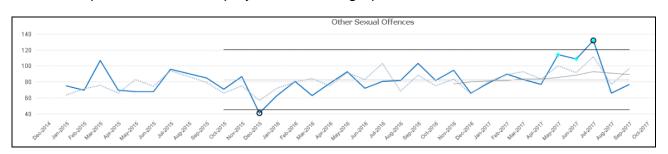






Volume of sexual offences (recent/ non- recent)	Q1 460 crimes	Q2 415 crimes			
---	------------------	------------------	--	--	--

101. Sexual offences reported in quarter two decreased by 11 per cent compared with quarter one of 2017. As highlighted in the graph below, the volume of sexual offences reported is generally a stable picture, apart from the period between May 2017 and July 2017. During this period, there were on average 54 extra sexual offences recorded per month. Overall sexual offences are broken down into two sub-categories, other sexual and rape offences, as displayed in the two graphs below.



The discrete monthly volume and rolling 12 month trend of other sexual offences



The discrete monthly volume and rolling 12 month trend of rape offences

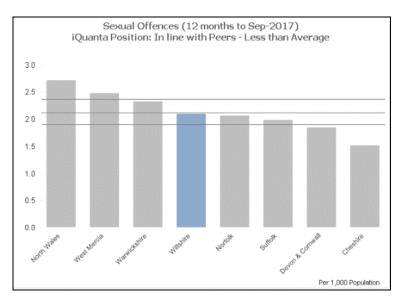
102. Internal analysis and discussions with Force departmental leads regarding other sexual offences showed the increase in recorded sexual offences was attributed to three Force operations that targeted a small number of offenders who had multiple victims. Each offence was recorded in line with the Home Office counting rules that will count one crime per victim.

103. The increase in June 2017 for rape offences was also analysed. The findings showed



that 79 offences of rape were reported. Fifty six were recent* and 19 non recent. Of those 79 offences, 36 were interfamilial and 39 were not related. Six victims reported multiple offences.

- 104. *Recent that took place within less than 365 days between when the offence took place and when it was reported. Non-recent took place more than 365 days between when the offence took place and when it was reported.
- 105. Although the volumes of sexual offences have shown an increase in reporting between May 2017 and July 2017, the Force remains in line with peers in the year to September 2017.



Sexual offences up to September 2017 – most similar group (MSG) position

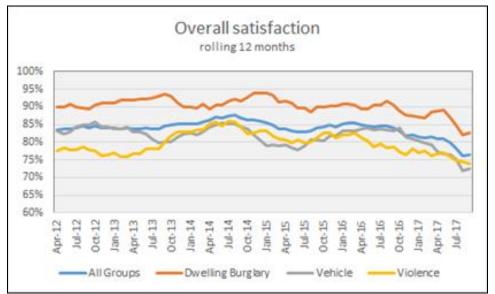
106. The Force continues to prioritise this type of offending and has recently employed two members of staff (an ex-CPS rape and serious sexual offence RASSO lawyer and a police detective) to review the investigation process for sexual offences and rape. They are dip sampling cases on a weekly basis to identify areas for improvement in relation to what is referred to the CPS and how the members of staff investigate the case. Their findings are reported to the Vulnerability Development Board (VDB).



3. Put victims and witnesses at the heart of everything we do



- 107. I commission a survey of victims of crime (based on Home Office criteria) each month to check on the quality of service that is being provided. This is done on a rolling 12-month basis to ensure that the sample size is significant.
- 108. The current victim satisfaction rate was 76.3 per cent in the 12 months to September 2017. Whilst this is a drop of eight percentage points compared to the 12 months to September 2016, it is considered a significant decrease and is seen across all crime types surveyed.



Satisfaction of victims per crime type

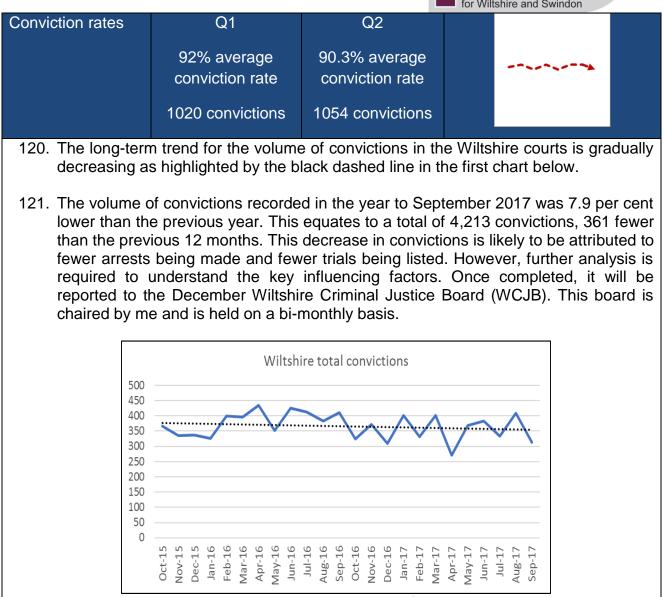
- 109. Traditionally, satisfaction for victims of dwelling burglary was high and in line with peers. However, the graph above depicts a significant decline in the satisfaction since June 2017.
- 110. Initial analysis indicates that this decline in satisfaction for dwelling burglary is a result of national changes in the way that dwelling burglary is recorded and the Forces policy about attending such a crime type. For example, any out building in the immediate curtilage of the residency is now classified as a residential burglary.



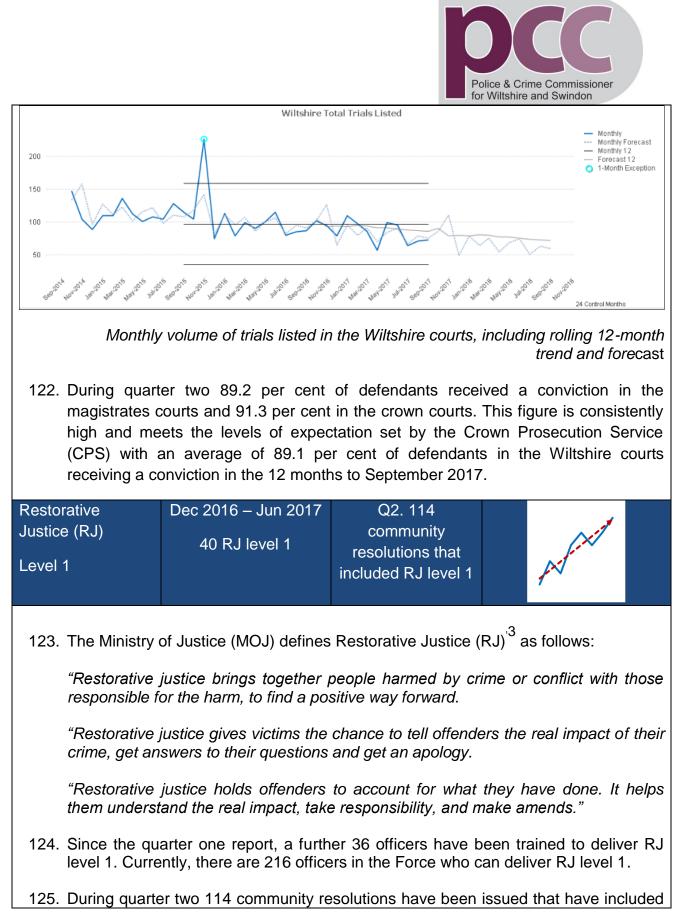
The Force continually manage and prioritise the greatest threat, harm and risks facing the community. Consequently, a decision was made to not attend all out-building burglaries.

- 111. The Force did not remove victims who had experienced shed our outer building burglaries from their survey. Because of this, victim satisfaction has decreased significantly since April 2017.
- 112. 82.3% (223/271) of respondents state their offence was dealt with by an officer or member of staff visiting them at home or attending scene, compared to 87.6% (149/170) in the 12 months previously up to September 2016.
- 113. Currently, the Forces average response time for a dwelling burglary crime is 1:46:13 and remains in line with expectations. However, this did see a slight spike in the summer months in line with seasonally anticipated trends.
- 114. Satisfaction of vehicle crime has declined since early 2016 and is influenced by dissatisfaction at not being kept informed which is greatly influenced by police attendance. However, increasing attendance did not directly impact on positive outcomes for the victims. As with dwelling burglary, the Force continues to prioritise the greatest threat, harm and risk to the public and has adjusted its attendance policies. In doing, so this has directly impacted upon satisfaction levels.
- 115. Seventy per cent of victims of vehicle crime (275/393), stated their report was dealt with entirely over the phone compared to 53.5 per cent (175/327), in the 12 months to September 2016.
- 116. As documented in previous reports, the Force saw a significant increase in crimes classified within the violence against the person group which was a result of better crime recording. These offences were primarily lower level offences.
- 117. Responses to the violent crime category have seen a decline in satisfaction since early 2016. These lower level offences are less likely to have resources assigned to them. Therefore as the proportion increases, overall satisfaction drops.
- 118. Since April 2017, it has not been possible to compare victim satisfaction with most similar forces as it is now not deemed a mandatory survey. HMICFRS has advised that forces should continue to consult with service users and to adopt a tailored approach to best suit the needs of the community the Force serves.
- 119. Because of this announcement the Force is actively reviewing the questions asked in the victim satisfaction survey. This process is being governed through the Public Service and Quality Board on which my office is represented.





Discrete monthly volume of convictions in the Wiltshire courts

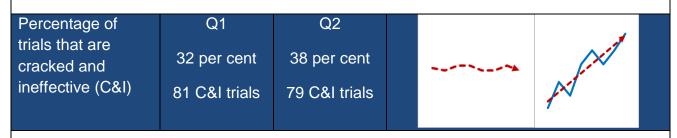




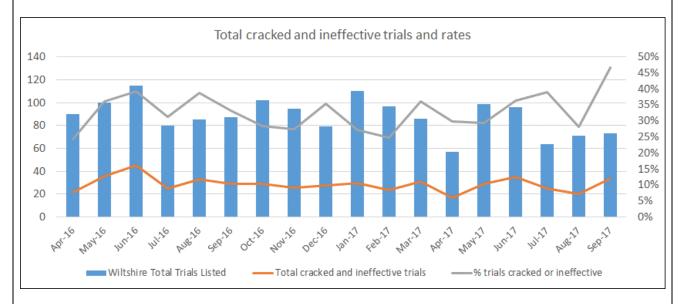
RJ level one. This is a significant increase in the use of RJ level 1.

126. RJ level one training is scheduled in officer and staff diaries up to June 2018.

³ The Ministry of Justice 2015 <u>https://www.gov.uk/government/collections/restorative-justice-action-plan</u>



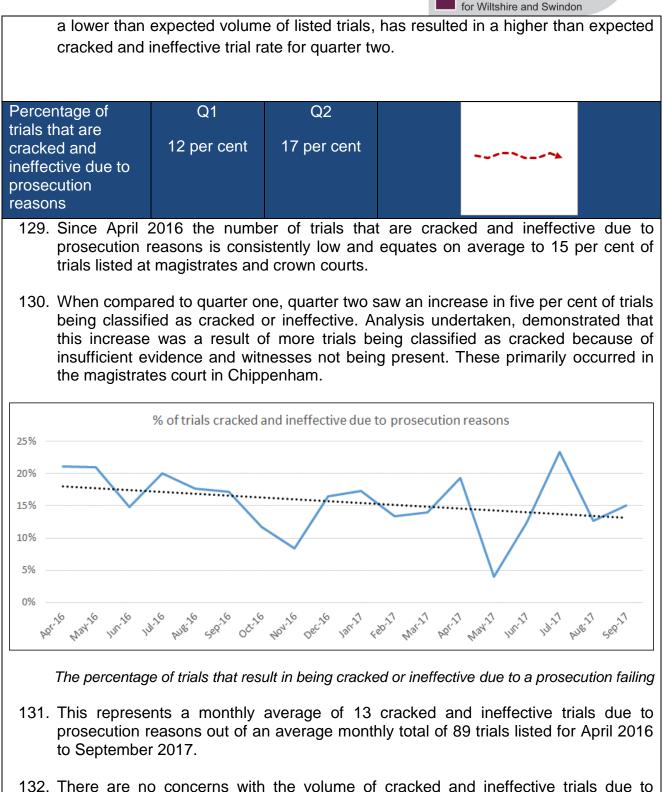
127. Her Majesty's Courts and Tribunals Service (HMCTS) has provided data to include within this report. The data gives a high-level overview. The data quality and detail provided is improving monthly.



A comparison between the volume of trials listed and the percentage of trials that result in being cracked or ineffective

128. The cracked and ineffective trial rate between April 2016 and August 2017 was relatively stable and met the level of aspiration set by the HMCTS and Crown Prosecution Service (CPS), apart from September 2017 which saw an increase in predominantly cracked trials because of defence-related matters. This, coupled with





prosecution matters. These measures are reported to a bi-monthly Wiltshire

38



Criminal Justice Board which I chair.

- 133. The Force has two live link facilities, in Gablecross and Melksham custody units. These facilities are used by officers to provide evidence for trials listed in the magistrates court. Permission to provide evidence via live links to the magistrates court has been granted and is now considered as standard practice,
- 134. Due to the trial location, in quarter two, 82 per cent of officers (41 out of a possible 50 officers) provided evidence via live link rather than attend court in person.
- 135. To date, the system works efficiently and the feedback from the officers overall has been positive. Communication between Horizon Victim and Witness Care, HM Courts and Tribunals Service (HMCTS) and CPS has been effective, allowing this process to flourish.

However, there is still progress to be made pre-trial and during adjournments to ensure officers are stood down before or during the trial by the appropriate personnel. This would prevent unnecessary witnesses being called to trial and reduce the time that officers are abstracted from duty.

Business leads from HMCTS and Horizon continue to conduct weekly case progression communications to identify and address any issues. These are also discussed and escalated at the WCJB.

<u>July</u>

- Fourteen magistrates cases required police officer evidence
- Eleven cases were deemed viable to use the live link
- The remaining cases were either in Chippenham or Salisbury where officers were stationed
- A total of 16 officers were warned to give live link evidence
- Nine cases were to be heard from Gablecross live link, and six from Melksham



August

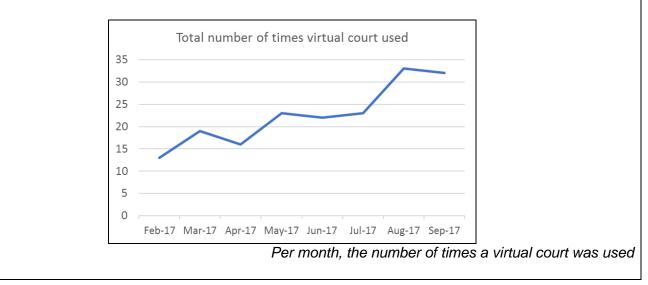
- Seventeen magistrates cases required police officer evidence
- Fifteen cases were deemed viable to use the live link
- A total of 20 officers were warned to give live link evidence
- Ten cases were to be heard from Gablecross live link, and five from Melksham

<u>September</u>

- Nineteen magistrates cases required police officer evidence
- Fifth teen cases were deemed viable to use the live link
- The remainder were either based in Chippenham or Salisbury where officers were stationed
- A total of 23 officers were warned to give live link evidence
- Nine cases were to be heard from Gablecross live link, and six from Melksham



136. In Force, there are two virtual court facilities located in Melksham and Swindon custody units which enable alleged offenders to be presented to a court in Swindon and Salisbury via a virtual link. The virtual courts primarily run on a Tuesday and Thursday for alleged offenders who are to be presented to the court for a remanding decision.



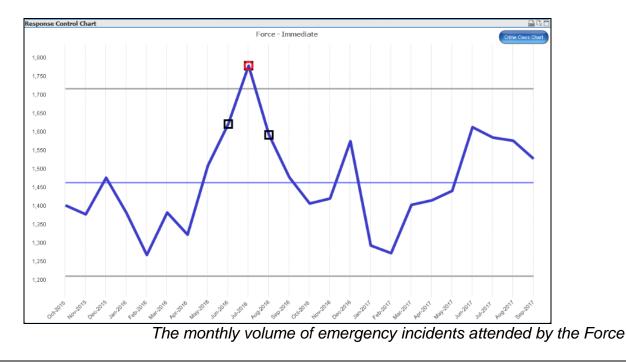


137. The number of alleged offenders presented to a court virtually has increased consistently since February 2017. The use of virtual courts in-Force has been positively received by other forces nationally who are in the process of rolling this out.

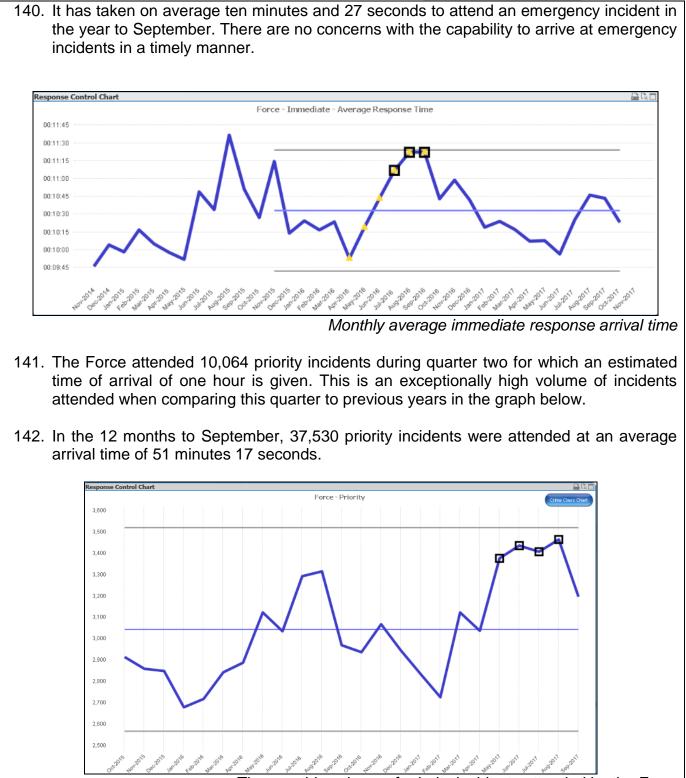
4. Secure high quality, efficient and trusted services

Response time	Q1	Q2	
(average)	Immediate:10 minutes 3 seconds Priority: 50 minutes 43 seconds	Immediate:10 minutes 38 seconds Priority: 52 minutes 33 seconds	1 CA

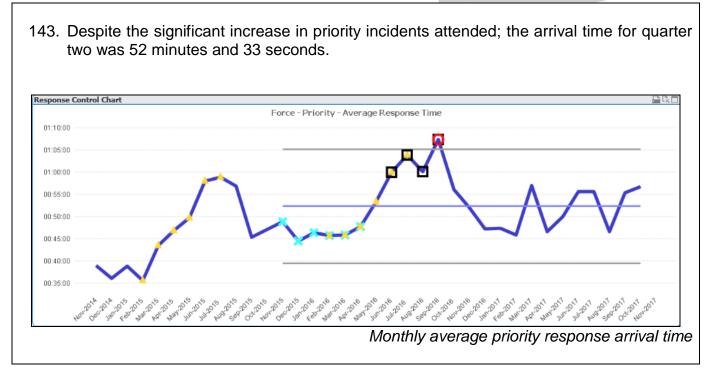
- 138. This measure assesses the average time it takes for Wiltshire Police to arrive at emergency (immediate) and priority incidents.
- 139. The Force attended 4,687 emergency incidents during quarter two and 17,519 in the 12 months to September 2017. The volume of emergency incidents is following a consistent seasonal pattern where there is an increase in emergency incidents during the summer months and a decrease in winter months.





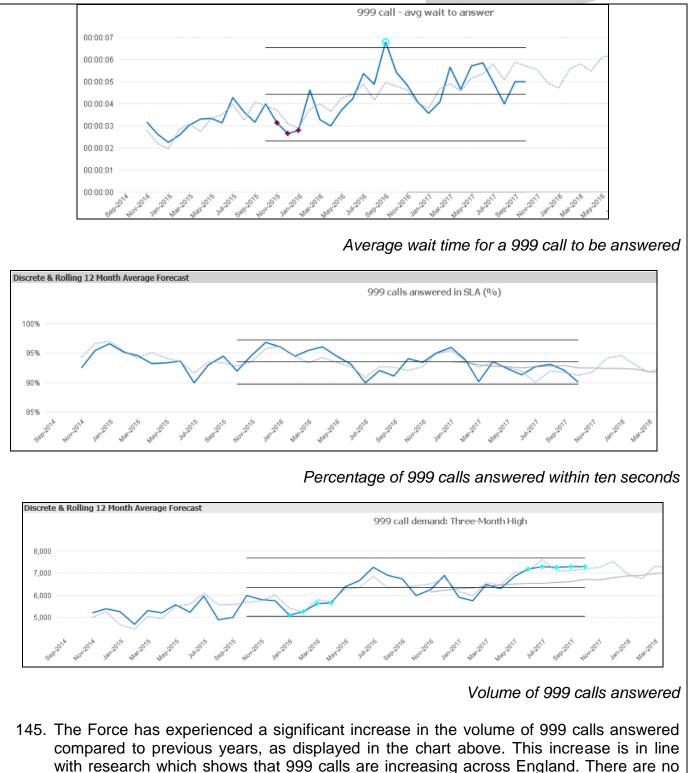






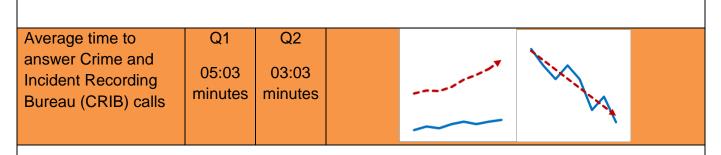
Average time to answer 999 calls	Q1 5 seconds	Q2 5 seconds					
144. During quarter two, 93 per cent of all 999 calls received (21,518) were answered within ten seconds. These calls took an average of five seconds to answer.							





with research which shows that 999 calls are increasing across England. There are concerns about Wiltshire Police's capability to answer emergency calls quickly.





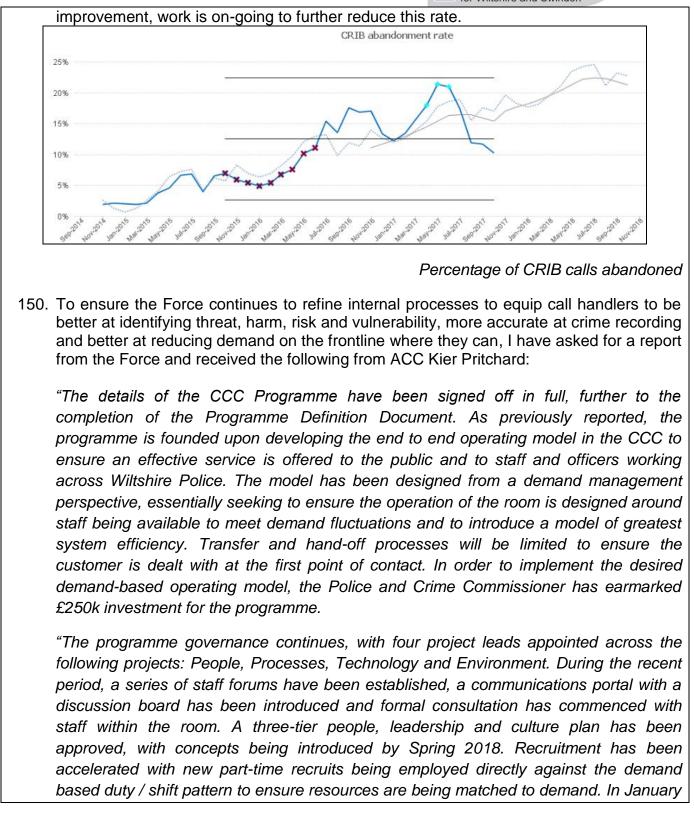
- 146. A total of 40,731 Crime and Incident Recording Bureau (CRIB) calls were received by Wiltshire Police during quarter two, which follows the same seasonal pattern of the previous three years. For example, call volume is at its peak during the summer and begins to reduce into the autumn and winter months.
- 147. The Crime and Communications Centre (CCC) have received 12,000 fewer calls during quarter two 2017, compared with the same period in 2015 and 2016.
- 148. On average in quarter two, the CRIB calls took three minutes and three seconds to answer, which is a significant decrease compared with quarter one, saving two minutes per call.



Average wait time for a CRIB call to be answered

149. Over the previous 12 months, the Force's capability to answer calls directed into the CRIB was highlighted as a key risk, with 22 per cent of calls being abandoned during quarter one (8,900 out of 40,016). The highest abandonment rate recorded for more than three years. Improving the efficiency of call handling has been a key focus for the Force. A concerted effort and investment has been placed on triaging calls through the 101 non-emergency call line which has resulted in an average of 11 per cent of CRIB calls being abandoned during quarter two. Although there has been a marked







2018, a further 20 CCC operators commence employment with the Force, with a further intake of 20 planned for April. The quantity and quality of applicants for the CCC appears to have been radically improved following the beginning of the Channel 4 series 999WYE?

"Performance in the CCC continues to show significant improvements, with abandoned 101 / Crime Incident and Bureau (CRIB) currently at 5.0% against the peak of concern in July where 22% of calls were being abandoned. Whilst call demand has reduced, there is evidence that calls received have increased, demonstrating that the system is becoming more efficient. This performance improvement cannot be aligned to one single initiative but more a culmination of several marginal gains. For example, resources are becoming better aligned to demand, staff numbers have increased, greater information about peak times and alternative channels are provided at the front end of 101 via the voice recording (IVR). Demand arising from partners and from yellow phone use alongside reduced enquiry office opening hours have also been prioritised to reduce predictable demand and repeat business.

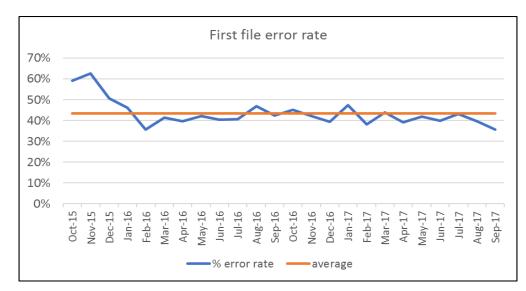
"It is expected that performance will continue to improve, even though the full implementation of the CCC model will not be completed until Autumn 2018."

Quality of first files	Q1 43.9 per cent	Q2 39.5 per cent		ter level		
------------------------	------------------------	------------------------	--	-----------	--	--

- 151. This measure relates to an internal assessment of the quality of files provided for a first hearing which the Force submits to the CPS.
- 152. Each file is assessed using 14 file quality measures aligned to the national file standard. If one of those measures does not meet the file standard, the file being reviewed is deemed unsatisfactory.
- 153. The framework which supports this assessment enables managers to learn common errors so that they can target training at individuals, teams or departments.
- 154. There were 775 first files sent to the CPS in quarter two, of which 39.5 per cent had



an unsatisfactory grading. This represents a 4.4 per cent improvement compared with quarter one 2017. Although this figure may appear high, it remains stable over the previous six months and is reflective of the rigorous scrutiny process under which a file is assessed.



First file error rate by month up to September 2017

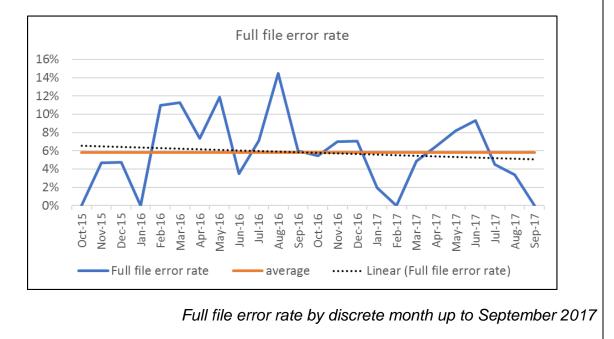
- 155. Analysis identified that the most common causes of error are the absence of supervisor signatures, scanning errors and the absence of a victim personal statement.
- 156. The Criminal Justice Unit continues to work closely with the Community Policing Team (CPT) inspectors to highlight areas for improvement and the importance of getting these right.

Quality of full files	Q1 8 per cent	Q2 2.6 per cent		ter Jeg	>		
157. This measure relates to an internal assessment of the quality of full files which the Force submits to the CPS. A full file will be requested by the CPS if a defendant has							



pleaded not guilty at the first hearing. Consequently, the defendant will be put forward for a trial and a full file will need to be produced to proceed with the judicial process.

- 158. Each full file is assessed using 11 file quality measures aligned to the national file standard. If one of those measures does not meet the file standard, the file being reviewed is deemed unsatisfactory.
- 159. The framework which supports this assessment enables managers to learn common errors so that they can target training at individuals, teams or departments. Updates are provided to managers on a fortnightly basis to ensure feedback is delivered quickly.
- 160. In the year to September 2017 there were 692 full files produced which is 44 fewer full files when compared with the year to September 2016. There were 179 full files sent to the CPS in quarter two, of which five (2.6 per cent) had an unsatisfactory grading.
- 161. This measure has remained consistently low since September 2016 with the overall trend continuing to decrease as shown in the graph below using the black dashed line.





					TO WIIISTILE and	a Swindon
Volume		Q1	Q2			
complai	nts	153	322			
were		complaints		e volume of complair d during quarter tw		
			Recorde	ed Complaints - rolling 12 r	nonths	
	800 —					
	700			\sim		
	600	\sim				
	500 400					
	300					
	200					
	100					
	0	1012015 Dec2015 1812016	016 2016 2016 2016	in 2016 2016 2016 2016 2016 2016 2016	and and harden and harden under	1 101 101 201 201
	100 0	Low Decality Ister Die	016 A01 10 A01 10 A01 10	in 2016 Aug 2016 2016 Oct 2016 Aug 2016	572011 Nat 2011 Nat 2011 Nat 2011 Nat 2011	1) 1012 1021 1021 1021 1021 1021 1021 10

Recor	led complaint volume rolling 12 months

Percentage of complaints recorded within 10 days	Q1 98 per cent	Q2 99 per cent		>			
•		•	aints Commission on average.	(IPCC) expects	complaints to be		
164. The perce	164. The percentage of complaints recorded within ten days is consistently high and that						



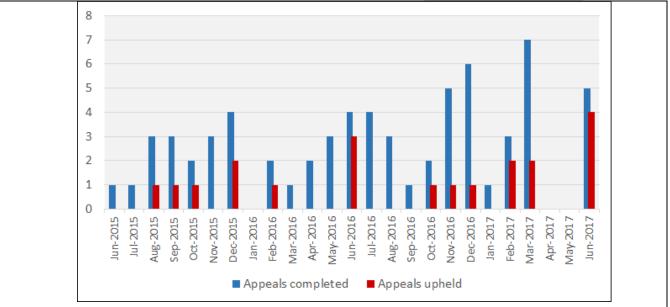
has been the case since January 2016. This demonstrates an efficient process that is being sustained.

- 165. Of the 322 complaint cases recorded, 319 were recorded within ten days, giving a rate of 99 per cent for quarter two.
- 166. The average number of days to record a complaint case during quarter two was less than three days.

Percentage of	Q1	Q2		
complaint appeals upheld	80 per cent	41 per cent	>	
	(four out of five appeals completed)	(nine out of twenty-two appeals completed)		

- 167. The purpose of this measure is to understand the quality of our complaints investigation process by monitoring the proportion of the appeals that are upheld.
- 168. If the proportion is high, it would indicate that the outcomes from our complaint processes are not effective.
- 169. For quarter two, there were 27 appeals made to the Force. Twenty two appeals were completed in quarter two and nine were upheld. Of the nine appeals upheld, eight related to complaints dealt with by way of local resolution and one related to the outcome of a police investigation.
- 170. During quarter two, it took an average of 29 days to complete the appeal process for the 22 cases that were reviewed. To date five appeals received in quarter two are being reviewed. The outcomes may retrospectively change the figures in future reports.





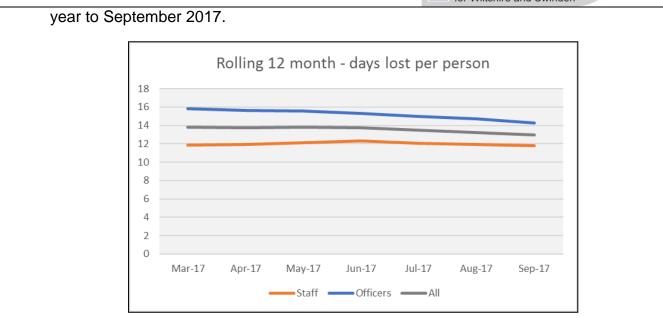
Volume of appeals completed and appeals upheld by month

171. The nine appeals upheld represent 2.8 per cent of the total volume of complaints recorded during quarter two. These are considered low proportions and would indicate the complaints and appeals process is working well.

Number of actual	Year to March 17	Year to September 17	
days lost per person	13.7 actual days lost	13 actual days lost	
	Reducing trend	Reducing trend	

- 172. This measure demonstrates the monthly average calendar days lost in-Force due to police officer and staff sickness.
- 173. The total number of days lost to sickness reduced by 6.4 per cent when comparing the year to March 2017 with the year to September 2017. This is the equivalent of 1,821 fewer days lost to sickness in the 12-month period.
- 174. Headcount over this period has reduced. However we are still seeing a reduction in the number of sickness days taken per employee. This fell by six per cent during the last six months from 13.8 days per person in the year to March 2017 to 13.0 in the





Rolling 12-month police officer and staff comparison of actual days lost per month due to sickness

175. Previously police officer sickness has been significantly higher than police staff sickness. However, the current trend shows a decrease in the number of sickness days lost per person for police officers and relative stability in the days lost per person for police staff. For the 12 months to September 2017, the actual days lost (per person, per year) for officers was 14.3, down from 15.8 in March 2017. This equates to a ten per cent reduction in six months. Police staff sickness remains lower than officer sickness and has reduced by one per cent from 11.9 actual days per person for the 12 months to September 2017 to 11.8 in March 2017.



Service Delivery Plan 2017-21

Protect the most vulnerable in society

Objective One

Influence the coordination of public protection and safeguarding services across the community safety partnerships and safeguarding boards to better understand and protect those at risk of harm and explore opportunities to further develop such partnership work

2.01 Use the "Single View" system to share information between services to protect victims of crime and to protect vulnerable people

The Single View (SV) programme encourages and facilitates the sharing of information between nine different public service and partner organisations across Wiltshire.

Those partners are:

- Wiltshire Police
- Wiltshire Council
- Wiltshire Clinical Commissioning Group
- Dorset & Wiltshire Fire and Rescue Service
- South Western Ambulance Service Trust
- Avon and Wiltshire Mental Health Partnership
- Great Western Hospitals NHS Foundation Trust
- Salisbury NHS Foundation Trust
- Royal United Hospitals Bath NHS Foundation Trust

The partners are focused on the benefits of providing a comprehensive, single view of core data, so that public service and partner organisations can rely on that shared information with confidence. Also the risk of decision making would be minimised by having consistent and accurate data across organisations.

The programme's key objectives have been to;

- Provide a more holistic approach to sharing specific information about individuals between organisations.
- Enable public services to gain a fuller understanding of the individual needs of the patients, people and residents they serve.
- Provide the right information to make evidence-based decisions and transform performance.



• Ensure that Wiltshire's communities are healthier, safer and more prosperous places to live and work.

The programme has successfully implemented a number of data sharing products between the police and partner agencies. In May 2017 the 'Fire Arms Licensing Details to Avon and Wiltshire Mental Health Partnership' product case was successfully rolled out. The system provides information from Wiltshire Police National Firearms Licensing Management System (NFLMS) allowing staff from Avon and Wiltshire Mental Health Partnership (AWP) to query whether a patient referred to this service is a firearms holder. The product is invaluable in assisting professionals when making safeguarding decisions.

The SV programme has also implemented the 'Police Access to Addresses' product. This data sharing product provides Wiltshire Police with direct electronic access to Wiltshire Council held resident addresses on a 24/7 basis without a need to contact the council. The system enables search warrants to be issued and has supported quicker address location of violent offenders. The product was delivered in August 2017 and new product cases are currently being developed for obtaining direct access to other key information such as benefits payment addresses.

2.02 Developing with partners a long-term plan to improve protection from cyber-crime and other threats across police, local authorities and health providers

Cyber-crime is a criminal act which is carried out using computers or the internet. Unfortunately Cyber-crime is an increasing threat and as such we continue to actively work with partners to protect our community from this threat.

Wiltshire Police engage with the wider community through social media outputs, running campaigns on topics such as safe use of social media, protecting your devices and ransomware and computer software fraud whilst informing the public of safety advice from agencies such as the National Fraud Intelligence Bureau. We also have a weekly radio slot on BBC Radio Wiltshire which is used to talk about the latest cyber related scams and offer prevention advice to the public.

Working alongside the organisation 'GetSafeOnline' we are currently planning a community awareness event where experts will inform the public about cyber security and give advice as to how to protect themselves.

Earlier in the year we undertook an event with Avagio, an IT company based in Chippenham. The event was held to inform local businesses of the cyber related dangers they could face and provide prevention advice. Due to the success of this event another is planned for the New Year. In addition, 'GetSafeOnline' have been working with us to provide a Cyber-crime awareness event for local businesses. This is currently being planned for early next year.



Our Youth Engagement Officers continue to deliver online safety sessions to children in schools and colleges throughout the County. They have also been delivering presentations to teachers and providing events at schools for parents to learn about keeping their children safe online. These events have proved hugely popular. We have been working with Wiltshire Councils Community Engagement Managers to host cyber awareness events for parents. The first event is planned for February next year and if proved successful we will look to roll out these events throughout the county. Finally, working alongside the Regional Cyber Crime unit (RCCU) we have delivered a cyber prevent presentation to staff working at Salisbury hospital.

2.03 Exploring opportunities to integrate preventative services with local authorities, the fire and rescue service and other partners

During 2017 Wiltshire Police undertook a demand profile examining repeat demand/high frequency contacts into the Police. This work highlighted that individuals contacting the Police were also frequently contacting other agencies in Wiltshire and Swindon, or at the very least were known to them. As a result we started to share information with our partner agencies to examine whether our high demand individuals were also causing them high demand, the aim being to identify common themes and put measures in place.

In June 2017 Wiltshire Police along with the Local Authorities presented their initial findings to the Public Service Board and the Community Safety Partnerships. As a result the High Frequency Contact Group was established which in essence focus' on those small number of individuals who are creating high demand but are receiving a disjointed and ineffective service.

The group is overseen at a strategic level by Supt Gavin Williams and John Rogers from Wiltshire Council. Alongside Police and the Local authority's, key strategic partners include; Dorset & Wiltshire Fire and Rescue Service, Children's Services, Avon and Wiltshire Mental Health Partnership and Housing. The aims of the High Frequency Contacts group are to;

- Gather evidence, improve understanding of clients, demand and services
- Improve prevention through better collaboration
- Improve intervention through better collaboration
- Inform potential larger redesigns of services.

A number of workshops and have been held with partner agencies where real life cases studies were



examined and demand on services mapped.

In addition work is ongoing regionally to understand demand on services from high frequency contacts. Avon and Somerset Force having submitted a bid to the South West Services Collaboration to deliver a multi-agency information hub, for which Wiltshire Police will be a key partner.

2.04 <u>Supporting the Chief Constable to implement the systems review of public protection</u> and investigative work to ensure policing services are effectively protecting victims of <u>sexual offences, child sexual exploitation and domestic abuse.</u>

In 2015 Wiltshire Police looked at the demand and current ways of working within Public Protection Department (PPD) and Criminal Investigation Department (CID). Both departments deal with serious and complex investigations. These reviews highlighted:

- an increase in frequency and change of type of demand
- crime allocation was process led and not victim-focused
- there were hidden activities within workloads, for example; reviewing 3rd party material
- work was being passed between teams
- concerns with resource levels/command structure

To understand these issues a team was commissioned to undertake a systems thinking review. A systems thinking review looks at service improvement and is built by the people who either work in the service and/or who use it. During a time when the police service as a whole is seeing an increase in demand, the force needed to look at other ways to increase efficiency with the resources available, and how to provide the best service for victims and witnesses.

The review, known as the Force Investigative Model (FIM), started in early October 2016. The objective of the review is to:

Review and redesign the Force investigative model, aligned to the Force control strategy and delivery plan. FIM will systematically review the investigation functions, with a view to identifying a future operating model, rather than simply making minor adjustment to existing structures.

An evidence-based understanding of how the system currently works was shared and debated with high-level concepts presented to the Senior Command Team (SCT) in July 2017 for agreement on which options to take forward into the design stage.

Value identified by the FIM review to take forward to redesign were:

- reducing silos but maintaining specialism where appropriate
- embedding further safeguarding and seeking preventative opportunities
- building on successes of multi-agency working
- maintain proactive elements



Key areas identified by the FIM review to address in redesign were:

- current focus is on remit rather than victim
- specialist skills are not fully utilised
- command structure concerns

The FIM review is now in the redesign stage. Principles of redesign include taking the proposed concept and building the detail to understand how it would work practically. This informs the allocation of investigations within areas, appropriate level of resource including officer/police staff skill mix, understanding shift patterns required to manage demand and the structure required to support this. The FIM project team aim to take details of redesign to SCT in February 2018 for agreement on what happens next.

Objective two

Reduce demand on local policing by protecting vulnerable people

2.05 Working with partners to support troubled families and individuals with complex needs

Troubled Families is a programme of targeted intervention for families with multiple problems, including crime, anti-social behaviour, truancy, unemployment, mental health problems and domestic abuse.

In December 2010, the Prime Minister set the ambitious goal of turning around the lives of 120,000 troubled families by 2015. Due to the success of Phase 1, an expanded programme began nationally in April 2015. The expanded programme aims to achieve more ambitious outcomes for 400,000 families across a broader range of high cost problems by 2020.

The Troubled Families Programme (TFP) is led by the local authorities with both Wiltshire and Swindon having dedicated troubled families leads. The programme is supported by a number of partner agencies including the Police, Department for Work and Pensions, Health Partners and the Voluntary Sector.

The TFP is managed under the Crime Prevention Department within Wiltshire Police and the force has both nominated strategic and tactical leads. In addition the force provides a full time data analyst to support the programme. The role of the analyst is to support the local authorities to identify, select, and allocate families which meet the criteria. Currently the TFP have 2023 families that meet the criteria for intervention, made up of 7118 individuals.



Building on Wiltshire Police's successful integrated approach with families with complex needs the force is exploring expanding the police resource allocated to the TFP. This will enable the Crime Prevention Department to co-ordinate intelligence and information gathering, and liaise directly with police officers and staff whilst undertaking training of front line police staff in relation to the TFP.

2.06 With Wiltshire and Swindon councils, commission services that protect and support victims of domestic abuse

Swindon's DA service and refuge were recommissioned in April 2017 and awarded to Swindon's Woman's Aid. This service was jointly commissioning by Swindon Borough Council and the PCC. The current support service continues to perform well and is integrated into multi-agency public protection services.

The PCC and Wiltshire Council are jointly recommissioning Wiltshire DA service to begin in April 2018. This service is beginning together a range of services from refuges and children's support services to provide a more holistically commissioned services, than the current contract provided by Splitz.

Within Wiltshire and Swindon, the police lead the Domestic Abuse Conference Call, where on a daily basis DA incident information is shared with partner agency's including Probation, Community Rehabilitation Company (CRC), Avon and Wiltshire Mental Health Partnership (AWP), Army Welfare, Housing, Children Services, Public Health, Splitz, Salisbury Refuge, Devizes Refuge, Nelson Trust, Troubled Families Programme, Home truths and Turning Point.

All high risk DA cases are discussed at the Multi Agency Risk Assessment Conference (MARAC). Wiltshire Police provide the chair of the MARAC, along with two dedicated members of staff whose role is to research cases and implement actions. At this meeting data is shared with Splitz, Swindon Women's Aid and the respective Local authority MASH. We also share performance data with the local Safeguarding Children boards under which DA sits.

Training regarding victim safeguarding is currently being rolled out to response officers. This involves training on safety plans and details of support agencies. All victims of standard risk are further contacted by Wiltshire Polices Horizon Team and offered signposting to support agencies, by phone or letter. If the case is medium or high Risk, officers from the Public Protection Department complete safeguarding and signpost victims to support agencies. In addition all high risk cases of DA are allocated an Independent Domestic Violence Advisor.



2.07 Working with partners to protect and support those at risk of harm, and those who have been harmed by sexual abuse and violence

The dedicated co-located teams embedded to safeguard those at risk of Child Sexual Exploitation (CSE) within both local authorities continue to work together alongside partner agencies (The Opal Team in Swindon) and Wiltshire (The Emerald Team in Wiltshire), with staff from both the Police and Children's Social Care. Information is shared through these teams to tackle CSE issues from both a prevention and enforcement perspective. In addition the force has commenced predictive analytical work to understand networks of individuals within force systems, connecting children that may be at risk of CSE and seeking to identify those potentially vulnerable to CSE, prior to any offences or reports. This information is then passed to the CSE teams across the county for triage.

There are two multi agency meetings, one in each local authority, that operate at both a tactical and strategic level. The Swindon Multi Agency Risk Panel (MARP) ensures a coordinated approach is taken when considering and responding to high levels of vulnerability. The MARP focusses on young people who are deemed to be at high or very high risk of sexual exploitation, risks associated with going missing or at high or very risk of being otherwise exploited. In Wiltshire the corresponding partnership meeting is the Multi Agency Child Sexual Exploitation (MACSE). Police and partnership attendance at these meetings has been refreshed to ensure the appropriate representation exists, this includes attendance by Community Policing Team.

Detective Supt Smith chairs both the Swindon and Wiltshire Local Safeguarding Child Board (LSCB) Child exploitation and missing sub-group, one of the stands of which is to assess the effectiveness of the multi-agency response to CSE and report onto the LSCB's. A child sexual abuse problem profile has been completed by Wiltshire Police and shared with partners for recommendations to be taken forward.

The Adult Sexual Exploitation team (ASEP) continues to work closely with partners to protect and support adult sex workers. Both Swindon and Wiltshire have adult sexual exploitation practitioner (ASEP) groups, chaired by Police leads. Work is ongoing to expand the remit of these groups to include criminal exploitation of the vulnerable including human trafficking and modern slavery.

A comprehensive Rape and Serious Sexual Offences (RASSO) plan has been developed and is driven by the RASSO tactical lead, closely supported by a RASSO lawyer, commissioned for 12 months to work alongside Wiltshire Police to improve the force response to such offences. Governance against the delivery of this plan is through the Vulnerability development Board.

2.08 With Wiltshire and Swindon clinical commissioning groups, commission mental health triage support in the police control room to help those in mental health crisis get



the support and care they need

The mental health triage support has been successfully operating since early 2017 and is a 24/7 cover to provide guidance and advice to officers in supporting people in mental health crisis. The aim of MHCRT is to:

- Improve the experience and outcomes for service users
- Quickly assess a situation to ensure the appropriate care pathway is identified
- Reduce the number of detentions under S136 by identifying suitable, less restrictive alternatives
- Reduce the amount of time police officers spend managing situations by providing support for mental health incidents and facilitating access to appropriate services
- Reduce the burden of inappropriate referrals to Emergency Departments
- Improve training, awareness, confidence and joint working relationships between police and health professionals
- Reduce unnecessary costs across the Police and NHS
- Inform future commissioning for mental health provision

A wealth of management information is being collected and the service is being used by officers however further work is ongoing in trying to quantify the benefits to policing and meeting CCG outcomes.

2.09 Conducting a systems review with NHS partners to improve how those in mental health crisis are provided with places of safety

This work has been completed and part of the review of places of safety consultation announced by Avon and Wilshire Mental Health Partnership in summer 2017. This consultation has concluded however further time has been provided for further information gathering and stakeholder liaison. We are awaiting an update from AWP.

2.10 With Wiltshire and Swindon councils, commission services to reduce the harm and prevent crime caused by alcohol and substance misuse

Procurement of a new drug and alcohol service is underway with the PCC, Wiltshire Council and Swindon Borough Council due for commencement in April 2018. This pan Wiltshire service will a more efficient contract whilst providing services that meet the needs of the urban and rural communities.

CGL provide services in Swindon and have settled into their new base. The drug service in Wiltshire, Turning Point continues to be the best performing service in the country in supporting substance misusers to come off addiction.



As part of the new tender greater outreach services are anticipated, whilst improving access to support services in custody and as custody numbers fall increasingly through other referral routes.

2.11 Working with local authorities to ensure that people who go missing are protected, kept safe and preventing further incidents

Wiltshire Police is committed towards taking a multi-agency approach when receiving and investigating reports of missing and absent persons, to evaluate and assess risk and to investigate all safeguarding and welfare concerns.

Whilst we accept our primary role in these cases is to protect life and to prevent and detect crime by adequately resourcing staff to locate the missing person, we cannot do this alone and will work with statutory and non-statutory agencies towards a successful conclusion. This includes sharing and discussing all missing person incidents with partner agencies with regard to all children under the age of 18yearrs and vulnerable adults

Missing person reports are dealt with by a team of staff consisting of a Detective Sgt and two Missing Person Coordinators. The coordinators work from Swindon and Wiltshire's Multi Agency Safeguarding Hubs (MASH) located in both Trowbridge and Swindon. Funding has also been secured to employ two new Missing Persons Operational Support Staff. These posts will be dedicated to working with our most frequent missing individuals and work alongside both the MASH offices and CPT locations. They will have the training and capacity to conduct the missing investigation on the ground, whilst supporting the longer term safeguarding preventative work that is undertaken by the missing person coordinators. These posts will also be specialists in, and more proactive around, the early use of social media and telephony to recover missing people.



Raising awareness of significant topics

Regardless of which group of Plan objectives are being focused on, every performance report should address any performance issues which, for that period:

- e) Have shown a significant change;
- f) Are of particular concern to me;
- g) Are an area of excellent work or progress; or
- h) Are prominent in the local or national media.

Sticking to these criteria should create a 'no surprises' agreement between my Office and the Panel when it comes to performance monitoring.

I would like to draw the panel's attention to the following areas which I consider require the panel to consider:

PEEL Efficiency

The inspection was carried out earlier this year by Her Majesty's Inspectorate of Constabulary and Fire & Rescue Services.

For the third year in a row, Wiltshire Police has been assessed as good in the efficiency with which it keeps people safe and reduces crime.

I am pleased that the inspectors have recognised that the Force has a good understanding of the demand for its services; that it uses its resources well to manage that demand and that its plans for meeting future demand are also judged to be good.

HM inspectors have also noted that 'a culture of continuous improvement is in place throughout the Force, resulting in better services for the public'.

Quite rightly the report notes that 'there are sometimes delays in answering nonemergency calls to the Force control room' and that this is an area for improvement, which we have discussed with the panel. I have agreed with Chief Constable Mike Veale that £250,000 should be invested to increase the number of staff in the crime and communications centre to address the issue of people calling 101 hanging up whilst



held in a queue. You will see from the performance report above that this is beginning to have a positive effect on 101 answer times and reducing abandonment of calls.

More needs to be done and we are at the early stage of implementing the improvement plan for the Force control room.

I cannot praise the Force highly enough that this consistently good performance with a backdrop of changing threat, harm and risk, whilst also being the 4th lowest funded force in England and Wales.